# PREMIUM ELECTRIC STRIKES

ADAMS RITE

O

O SMADA



#### **VOLTAGE**

**Opens** 

electrically

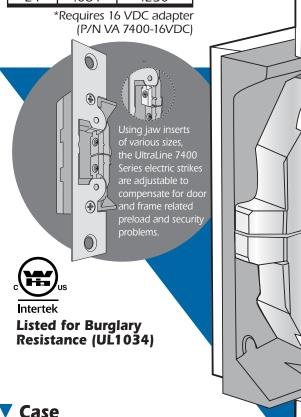
of preload!

under 35lbs.

Field selectable to match power source of 12, 16, or 24 VAC/VDC.

# **CURRENT DRAW/AMPS**

Volts	AC	DC
12	.163	.440
16	.228	.458*
24	.084	.230



Approx. 1" x 3-3/8" x 1-1/16" deep. Zinc-aluminum alloy.

# Strike Lip

Basic 7400 strike has lip of proper for length 1-3/4" thick door that closes flush with jamb edge. Where door thickness or jamb shape differs from this standard relationship, lip extension kits available.

## ▼ Fail-Safe/Fail-Secure

Field selectable at time of installation.

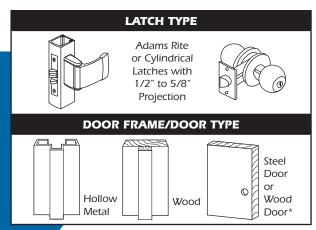
# Strike Opening

5/8" Adjustable x 1-7/16" x 1/2" deep. Bolt retainer jaw is stainless steel.

# ULTRA LINE

7440

ANSI/BHMA Type EO9321 (Grade 1)



\*Requires WDC7400

# ▼ Faceplate

Measures 1-1/4" x 4-7/8". Faceplate is flat, with square corners. Available in a wide range of architectural finishes.

# **▼** Function

Remote electrical control of any door equipped "key-in-lever/cylindrical" type latchsets listed above. Electrical actuation unlocks strike jaw, releasing latchbolt, so door can be opened without operating latch itself. Extremely compact mechanism fits into jamb sections as shallow as 1-1/16". Fits existing preps for 7840AN and 7850/7040/7140.

This non-handed strike features an ultracompact design and an adjustable stainless steel split-jaw with over 2400lbs. of holding force in fail-secure mode. The strike releases electrically with up to 35lbs. of door "preload" (pressure exerted on doors by air conditioning systems, warping or misaligned hardware which can disable common electric strikes). Single solenoid operates on 12, 16, or 24 volt AC/DC power. Strikes are equipped with a quick connect plugin type connector.





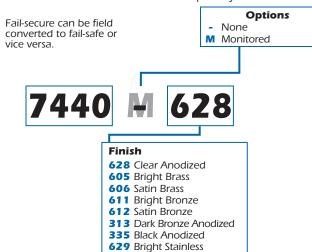
# 7440 Electric Strike

#### **DIMENSIONS INSTALLATION INCHES** Jamb Preparation **MILLIMETERS** 21/32 16.5 Nominal, subject of tolerance extremes HORIZONTAL € OF CYLINDER → 1-13/32 <del><</del> 36 A-R 4500/4700 DEADLATCHES 4-7/8 123.8 1-1/16 4-1/8 104.8 1-7/16 36.5 21/32 16.5 3-3/8 85.7 1-11/16 HORIZONTAL € OF ELECTRIC STRIKE 12-24 (2 PLACES) MOUNTING BRACKET WELDED TO JAMB JAMB $\mathsf{VERTICAL}\,^{\mathbb{C}}$ OF ELECTRIC STRIKE FACEPLACE a (+) DIRECTLY 0 OF DEADLATCH Installation 3-3/8 85.6 4-7/8 123.7 4-1/8 104.8 0 12-24 COMBINATION **山(** SCREW (2 REQD.) .IAMR ELECTRIC STRIKE STANDARD UNIT FITS DIM "A" 1-1/16" MOUNTING BACKSETS FURNISHED MOUNTING BRACKET PRESSURE SENSITIVE (MOUNTING CLIP) WELDED TO JAMB

OR PROVIDED

#### **HOW TO ORDER**

Specify quantity and the following information.
Order related hardware separately.



630 Satin Stainless

### STANDARD PACKAGE

Individually boxed with mounting screws. Includes mounting clips and adhesive shims for use where welded tambs are omitted. Also included is an adjustable jaw shim pack and two plug-in voltage adapters for 12/16/24 VAC and 12/24 VDC.

#### **OPTIONS**

**Monitoring** - Two internally mounted switches (Form "C") to indicate when the latchbolt is engaged in the strike jaws and a locked/unlocked solenoid status. See page ES-7 for more details.

**Power Sources** - 4605/4606 Transformer, 4603 Rectifier, and PS-1 Power Supply. See page ES-7 for more details.

Lip Extension Kits - See page ES-7 for a complete list.

**Modular Packaging** - Consult factory or sales representative for details.

**Wood Door Cover** - WDC7400 for use when mounting the 7400 series on the inactive leaf of pairs. The cover simplifies the mortise prep.

**ELX-ElectroLynx™ Adapter** - Connects Adams Rite electrified products to ElectroLynx system.

**16 VDC Adapter** - VA7400-16VDC required when using 16VDC power.